Research Article

First record of *Poa scabriculmis* N. R. Cui (Poaceae) for the flora of Pan Himalayas

M. Olonova

Tomsk State University 36 Lenin ave., Tomsk, 634050 Russian Federation E-mail: olonova@list.ru

Poa scabriculmis N.R. Cui, 1987, is known as endemic species of alpines of Kunlun Mountains (Xinjiang Province, NW China). Later, in Flora of China, it was treated as subspecies of polytypical species *P. albertii* Regel, and sinonimized with other four relative species. In this work we restore the status of this species and present its new occurrence in Sichuan province (China). This paper present taxonomic notes, morphological description, habitat, and the current geographic distribution for *P. scabriculmis*

Key words: distribution, China, alpines, plant anatomy.

Introduction

Bluegrass – *Poa* L. – is one of the most wide spread and polymorphic genus of grasses. It contains about 500 species, which grow mainly in temperate and arctic regions [1]. Besides being common species in temperate floras, they play a significant role in plant communities, being the dominant species in meadows and steppes [2]. The section *Stenopoa* Dumort. is one of the most numerous, polymorphic and difficult. The species of this section are distributed primarily in Eurasia, particularly in the mountains of Asia [3]. Hybridization and apomixis have resulted in high morphological and karyological diversity, which has led to recognition of many new species. Lack of detailed information about many of the species currently makes it impossible to confirm or deny the appropriateness of recognizing them as species so most treated as a members of aggregates, which are thought to consist of closely related species. The dwarf Asian alpine species seem to be one of the most complicated groups. P.N. Ovchinnikov, who revised *Poa* for Flora of Tajikistan [4], noted that significant morphological similarity between the many species of bluegrasses is partly a consequence of their being very poorly represented in herbaria. As a result, not only do we lack information on their geographic distribution, it is difficult to evaluate their appropriate taxonomic rank [5].

Poa scabriculmis used to be known only from alpine region of the Kunlun Mountains and it was considered to be endemic to Xinjiang Province [6, 7, 8]. Later, in Flora of China, in accordance with accepted species concept, it was treated as subcpecies of polytypical species *P. albertii* Regel, 1881, and sinonimized with *P. koelzii* Bor, 1948, *P. indattenuata* Keng ex Keng f. et G.C. Song, 1994, *P. rangkulensis* Ovchinnikov et Chukavina, 1958, and *P.roemeri* Bor, 1970. In this work, we restore the status of this species and present its new occurrence (Fig. 1) in Hengduan Mountains (Sichuan province, China).

Material and methods

In the summer of 2015 the II Sichuan expedition was organized by the Institute of Botany, CAS (Beijing, China) to study the flora Hengduan Mountains. It was carried out within the frame of the international project "Flora of the Pan-Himalayas", and covered the area proximally within N $27.38^{\circ} - 31.74^{\circ}$ and E $100.68^{\circ} - 103.18^{\circ}$.

The Hengduan Mountains, with elevations range from 1,300 to 6,000 m, support a range of habitats, from subtropical to temperate to montane biomes. It provides a very complex landscape with a high degree of biological diversity. The mountains are largely covered by subalpine coniferous forests [9], with alpine grasslands above the tree line.

This paper is based on observations made during fieldwork, conducted in August-September in Hengduan Mountains, and examination of specimens from BM, CDBI, E, K, KUN, LE, PE, SZ, XJA, XJBI, and XJNU. The samples of dwarfish *Stenopoa* from Tibet and adjacent area for comparison of indumentum, were kindly provided by Dr. R. J. Soreng (Smithsonian, USA) and Prof. Dr. G. Miehe (Philipps-Universität, Germany). The collections, obtained in the fieldwork were deposited in PE, SZ, KUN and TK. Nomenclatural information developed from our work has been shared with Dr. R. J. Soreng who has made it available via TROPICOS [10].

The research of stem epidermis was made according to generally accepted methods [11]. When studying stem epidermis, the following features were taken into account: the types of cells between and above the veins, the density and

shape of the pricles. The studies were carried out with the help of the Biolam-L211 light microscope at a magnification of 10 x 20.

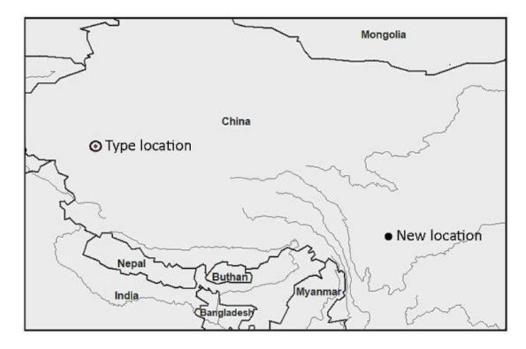


Fig. 1 Distribution of Poa scabriculmis

Results

Poa scabriculmis N.R. Cui, Act. Bot. Bor.-Occ. Sinica (1987). Corrected from "scabristemmed" by L. Liu, FRPS 9(2): 211, 216, 434 [8].

Type: Xinjiang: Cele county, Kunlunshan, ad pratum alpinum crescens, alt. 3500-4000 m, 12 Sept. 1961 No. R17240, in XJA-1 AC (!).

New record. China, Sichuan, Kanding county, Zheduo Mt., near Kangding Ariport, N 30.1803°; E 101.7402°, alt. 4350 m, gravel slope. 10 Sept. 2015. Chen Y.-Sh., Xiang Ch.-L., Olonova M. TK-004117. The population, which has many plants, appears to be stable and not currently under any threat.

Morphology. Plants perennial, densely tufted. Culms erect, thick, about 2.5-3 mm at the base, densely scabrous (see Fig. 2), ca. 20–25 cm tall, bases enclosed by leaf sheaths. Nodes 1–2, usually near the base. Shoots usually extravaginal, rarely some intravaginal, sometimes with ascending tillers. Leaf sheaths scabrid; ligules 2–4 mm. Blades scabrid on both sides, usually folded or inrolled, about 1 mm wide. Panicles oblong, narrow, dense, 2–4 × 0.5–1.5 cm; branches scabrous, 2 (3) per node, primary basal branches 1–2 cm. Spikelets lanceolate, sometimes tinged with purple or variegated, about 4 mm; both glumes lanceolate, 3-veined, keels finely toothed; rachilla smooth or warty; florets 1–2(3); lemmas ovate-lanceolate, margins membranous, upper part of keel finely toothed, lower half and marginal veins in lower 1/3 papillose, inter-nerves lower part glabrous or, rarely, sparsely villous, callus glabrous; lemmas of lowermost florets ca. 4 mm long; palea slightly shorter, keels minutely ciliate; anthers 1–1.3 mm long, yellow or tinged with purple (Fig. 3). Growing on gravel slopes in alpine communities.




Fig. 2 The stem surface of *Poa scabriculmis* N.R. Cui

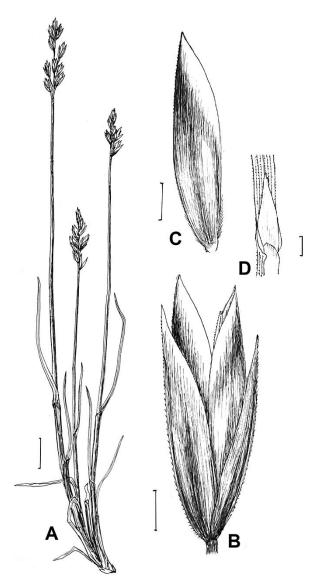


Fig. 3. *Poa scabriculmis* N.R. Cui A: Habit; B: Spikelet; C: Lemma; D: Ligule. Scale bar: A = 1 cm. B, C, and D = 1 mm.

Discussion

Poa scabriculmis N.R. Cui was described as P. scabristemmed D.F. Cui [12] from the samples collected in alpine meadows of Kunlun in Chinese province Xinjiang, ca N 36.5° E 81° [10]. Later its name was corrected as P. scabriculmis by L. Liu [8]. In Flora of China [13], where a polytypic species concept was accepted and hybrid complexes treated as polytypic species, it and four other species (P. koelzii, P. indattenuata, P. rangkulensis, and P. roemeri) were treated as synonyms of the polytypic P. albertii, as a P. albertii subsp. kunlunensis, because this taxon was the first one, described at subspecies rank.

The characters of stem epidermis are frequently used to differentiate taxa within *Stenopoa* [2, 14, 15]. The detailed additional research of stem epidermis within dwarf species of *Stenopoa* has confirmed the unique characters of P. *scabriculmis*.

Indeed, very scabrid surface of the whole cauline internodes, caused by the dense pricles along the stem, was characteristic for P. *scabriculmis*. This character was constant in observed population of this species, found in Sichuan, and was quite rare and found only in individual specimens within populations of other similar species.

In Flora of Pan Himalayas, another concept is accepted in order to provide a stronger scientific basis for conservation of local biodiversity throughout this large and poorly known region. In this situation, a narrower species concept was adopted, and hybridogenous complexes were treated as aggregates, (aggr.). These aggregates are not formal taxa but groups of species with similar characteristics and, it is thought, of similar origins. Using such informal designation "aggregate" helps highlight areas that merit further research [16]. In accordance with such a treatment, and taking into account the unique anatomical characteristics of stem epidermis, P. *scabriculmis* was recognized as a species within aggr. *P. albertii*, members of which are thought to have arisen from hybridization between *P. attenuata* Trin., 1835, s.l. and *P. glauca Vahl*, 1790 [16].

Pan Himalayas cover the territory of Himalaya and adjacent mountain regions, from Wakhan corridor and North-Eastern Hindu Kush eastwards to the Hengshuan Mountains. The area in Kunlunshan, where P. *scabriculmis* was described, is outside the Pan Himalayas. Our discovery expands the distribution of *P. scabriculmis* and expands the area of species known from Sichuan and the Pan Himalayas.

Acknowledgements

Author wish to express the sincere thanks to Dr. Chen Y.-Sh. for the organization of field trip, translation of Chinese label of type specimen and other kind help; special gratitude to the curators of BM, CDBI, E, K, KUN, LE, PE, SZ, XJA, XJBI, and XJNU for making their collections of *Poa* available for study. Great thanks to Dr. R.J. Soreng (Smithsonian, USA) and Prof. G. Miehe (Philipps-Universität, Germany) for the samples of dwarfish Stenopoa from Tibet and adjacent area. The special thanks to Dr. M. E. Barkworth (Uta State University, USA) for useful advises and cleaning my English. This research was carried out in the framework of the project "Flora of Pan Himalayas" and supported by the National Natural Science Foundation of China (grants No: 31110103911, 31370226).

References

- 1. Clayton WD, Renvoize SA. Genera Graminum: Grasses of the World. Kew Bull. 1986;13(1): 1--389.
- 2. Tzvelev NN. Grasses of the Soviet Union (translated from the Russian edition of 1976). New Delhi: Oxonian Press Pvt. Ltd.; 1983.
- 3. Olonova, MV. Bluegrasses (Poa L., Poaceae) in the flora of Siberia. Tomsk: Izd. Tomsk Univer.;. 2016.
- 4. Ovchinnikov PN, Chukavina AP. Poa L. In: Ovchinnikov PN. ed. Flora Tajikskoy SSR, vol. 1. Moscow, Leningrad: Izd. AN USSR; 1957:135–189.
- 5. Ovchinnikov PN. Materials for research of Bluegrasses of Tajikistan. Izvestia of Tajikskoy bazy AN SSSR. 1933;1(1): 7–28.
- 6. Cui NR, Cui DG. Gramineae. In: Cui NR. ed. Flora Xinjiangensis, vol. 6. Xinjiang: Science and Technology and Hygiene Publishing House;1996: 44–370.
- 7. Wu YH, Wang QJ. The grasses of Karakorum and Kunlun Mountains. Xining: Qinghai People's Publishing House; 1999.
- 8. Liu L. Poa L. In: Kuo PC. ed. Flora Reipublicae Popularis Sinicae, vol. 9(2). Beijing: Science Press; 2003: 91–226.
- 9. Chaplin G. Physical Geography of the Gaoligong Shan Area of Southwest China in Relation to Biodiversity. 2005. http://researcharchive.calacademy.org/research/cnhp/glgs/PDF/ChaplinG.2005_opt.pdf. Accessed March, 21, 2019.
- 10. Soreng R, Davidse G, Peterson PM, Zuloaga FO, Judziewicz EJ, Filgueiras TS, Morrone O. TROPICOS. http://mobot.mobot.org/W3T/Search/nwgc.html Accessed June, 19, 2019.
- 11. Barykina RP, Veselova TD, Devyatov AG. et al. Handbook of botanical microtechnique. Basics and methods. Moscow: Moscow State University Publishing House;2004.
- 12. Cui NR, Cui DF. New taxa of Poa L. from Xinjiang. Acta Bot. Bor.-Occ. Sinica. 1987;7(2): 83–103.
- 13. Zhu GH, Liu L, Soreng RJ. et al. Poa L. In: Wu CY, Raven PH, Hong DY. eds. Flora of China Vol. 22. Beijing St. Louis: Science Press and Missouri Botanical Garden Press; 2006: 257–309.
- 14. Serbanescu GH. Poa stepposa (Krylov) Roshev. si relatiile ei taxonomice cu Poa sterilis M.B. Studi si cercetari de Biologie. Ser. Botanica. 1968; 20(2): 113–122.
- 15. Probatova NS. Grasses. In: Charkevicz SS. ed. Vascular Plants of Soviet Far East. Vol.1. Leningrad: Nauka; 1985: 89-382.
- 16. Olonova MV, Chen Y, Miehe S, Rajbhandri KR, et al. Taxonomic notes on the dwarf bluegrasses (Poa L., Poaceae) of section Stenopoa in Pan-Himalayas. Taiwania 2017: 62: 219–224.

Citation:

Olonova M. 2019. First record of *Poa scabriculmis* N. R. Cui (Poaceae) for the flora of Pan Himalayas.

Acta Biologica Sibirica 5(4): 141-144.

Submitted: 14.11.2019. **Accepted:** 20.12.2019 **crossref** http://dx.doi.org/10.14258/abs.v5.i4.7148



© 2019 by the authors. Submitted for possible open access publication under the terms and conditions of the Creative Commons Attribution (CC BY) license (http://creativecommons.org/licenses/by/4.0/).